


#### **Current Situation**

- Nationwide rural and urban areas face the same challenges to high performing education services as TUSD.
  - Declining student enrollment / Reduced funding.
- Yet, the 21<sup>st</sup> century global economy demands even higher levels of performance from schools, students and their educators.

#### State and National Models

- School Districts, comparable in size to TUSD, such as Mesa Unified School District and Boston Public Schools, began a conversation with their community, a conversation about higher student achievement in the face of diminishing resources.
- Ultimately building consolidations were implemented and resulted in over \$10 million in savings for both districts.



## **Public Participation**


214	Town	Hal	Is
	IOVVII	IIGI	J

- 320 Open House Attendees
- 60 Public Workshops
- 2,990 Web Surveys (with 3566 comments)
- 235 General Web Comments
- Focus Groups

### Creating the High Performing Classroom







# Survey Direction on the New District

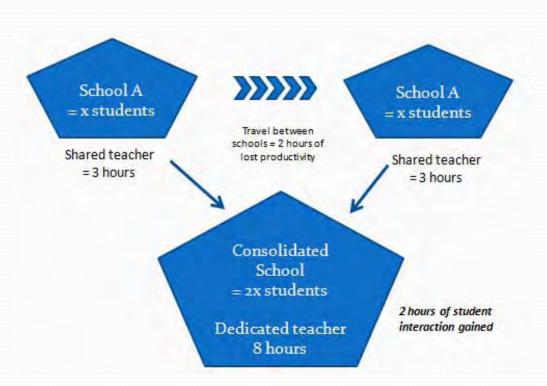
- 1. More Dollars in the Classroom/ Programs and Services.
- No increases in Class Size, in fact decreases if revenues are found.
- Reduced Administrative Costs
- 4. High Quality and adequately compensated teachers
- 5. 21<sup>st</sup> Century Technology
- 6. National Standards Curriculum

### Funding the Vision in this Deficit

Savings

Efficiencies

Staff and Program Reductions



Building Consolidations

\$17 Million Deficit Scenario Comparison

		Scer	nari	o #1	Scer	ari	o #2	Scena	ario	#3
	Options	Allocation		Dollars	Allocation		Dollars	Allocation		Dollars
	Customer Service/Comm. Engagement									
	Decrease Class Size							1 student	\$	(2,414,286)
Vision	Professional Development				10%	\$	(144,000)	15%	\$	(216,000)
Options	Increase Teacher Salaries	0.5%	\$	(648,000)	1%	\$	(1,555,200)	1.5%	\$	(1,944,000)
Options	All Staff Salaries									
	Increase Instructional Materials									
	Expand Technology									
	Assistant Principals	12%	\$	576,000	10%	\$	480,000	10%	\$	480,000
	Central Admin (Asst. Dir & Above)	20%	\$	460,000	15%	\$	345,000	10%	\$	230,000
	Central Admin (Managers & Coord)	20%	\$	820,000	15%	\$	615,000	10%	\$	410,000
Staff	District Wide Clerical Support	17%	\$	408,000	10%	\$	240,000			
and	Increased Class Sizes	1 student	\$	2,414,286						
Program	Librarians and Assistants	12%	\$	336,000	5%	\$	140,000			
Reduction	Nurses / Health Assistant	8%	\$	248,000	5%	\$	155,000			
Options	Office Managers / Attendance Clerks	8%	\$	640,000	3%	\$	240,000			
	Sports, Clubs and Interscholastic	13%	\$	286,000	3%	\$	66,000			
	Custodians	25%	\$	2,625,000	15%	\$	1,575,000			
	Technology Services - Field Techs	12%	\$	240,000	4%	\$	80,000			
	Consolidate HS — Close Buildings	1	\$	1,500,000	1	\$	1,500,000	2	\$	3,000,000
Facilities	Consolidate MS – Close Buildings	2	\$	1,500,000	4	\$	3,000,000	5	\$	3,750,000
and	Consolidate ES — Close Buildings	10	\$	5,000,000	18	\$	9,000,000	24	\$	12,000,000
Revenue Options	Increase Efficiencies	60%	\$	300,000	80%	\$	400,000	100%	\$	500,000
	Add Solar Energy	25%	\$	125,000	50%	\$	250,000	100%	\$	500,000
	District-Sponsored Charter Schools				5			10		
	Revenues from Advertising	\$ 200,000	\$	200,000	\$ 800,000	\$	800,000	\$ 1,000,000	\$	1,000,000
	Total Reductions:		\$	17,030,286		\$	17,186,800		\$	17,295,714
	Total Surplus		\$	30,286		\$	186,800		\$	295,714

#### \$17 MILLION DEFICIT (Scenario #1 as modified using Open House comments)

	Options	Original Scenario #1	Modified Scenario #1		Modified Budget Reduction
	Customer Service/Comm. Engagement			\$	-
	Decrease class size			\$	-
Vision	Before School / After School Program			\$	-
Options	Professional Development			\$	-
Options	Increase teacher salaries	0.5%	0.5%	\$	(648,000)
	Increase Instructional Materials			\$	-
	Expand Technology			\$	-
	Assistant Principals	12%	12%	\$	576,000
	Central Admin (Asst. Dir & above	20%	20%	\$	460,000
	Central Admin (Managers & Coord)	20%	20%	\$	820,000
Staff	District Wide Clerical Support	17%	17%	\$	408,000
and	Increased Class Sizes	1 student	1	\$	2,414,286
Program	Librarians and Assistants	12%	12%	\$	336,000
Reduction	Nurses / Health Assistant	8%	8%	\$	248,000
Options	Office Managers / Attendance Clerks	8%	8%	\$	640,000
	Sports, Clubs and Interscholastic	13%	13%	\$	286,000
	Custodians	25%	25%	\$	2,625,000
	Technology Services - Field Techs	12%	12%	\$	240,000
	Consolidate HS — Close Buildings	1	1	\$	1,500,000
Facilities	Consolidate MS — Close Buildings	2	2	\$	1,500,000
and	Consolidate ES — Close Buildings	10	8	\$	4,000,000
	Increase Efficiencies	60%	60%	\$	300,000
Revenue Options	Add Solar Energy	25%	75%	\$	375,000
Options	District-Sponsored Charter Schools				NA
	Revenues from Advertising	\$ 200,000	\$ 800,000	\$	800,000
	Total Reductions:			\$	16,880,286
	Total Surplus				-

#### **Consolidation Considerations**

#### Cons

- Emotional/upsetting
- Neighborhood impacts
- Impact on students
- Access (parent & student)
- Less small schools/choice

#### **Mitigation**

- Communicate & listen
- Involve those affected
- Use/secure closed sites
- "Match" programs
- Services for students moving
- Timely Decision

## **Options**

#### **CONSOLIDATION OPTIONS 1A-1J**

NORTH WEST	NORTH CENTRAL	NORTH EAST
BRICHTA & MENLO PARK → NEW K-8 MAXWELL & TOLSON	CRAGIN → BLENMAN & DAVIDSON  FT. LOWELL/TOWNSEND → 6-8 TO  DOOLEN & MAGEE; K-5 TO WHITMORE	SCHUMAKER → BLOOM & HENRY

SOUTH WEST	SOUTH CENTRAL	SOUTH EAST
HOHOKAM VALENCIA  PUEBLO HOLLAE  CORBET OR KELI  HOLLIN OCHOA	GARDENS CAVETT, DAY & UTTERBACK  T WHEELER & HUDLOW  COND FOR GATE  GER MISSION VIEW, VAN BUSKIRK & OYAMA (DUAL  AGE GATE)	CARSON → SECRIST & DIETZ K-8

## **Options**

#### **CONSOLIDATION OPTIONS 2A-2E**

NORTH WEST	NORTH CENTRAL	NORTH EAST
MANZO → TULLY & TOLSON	SEWELL → BONILLAS & KELLOND	
	HOWENSTINE → HIGH SCHOOLS	

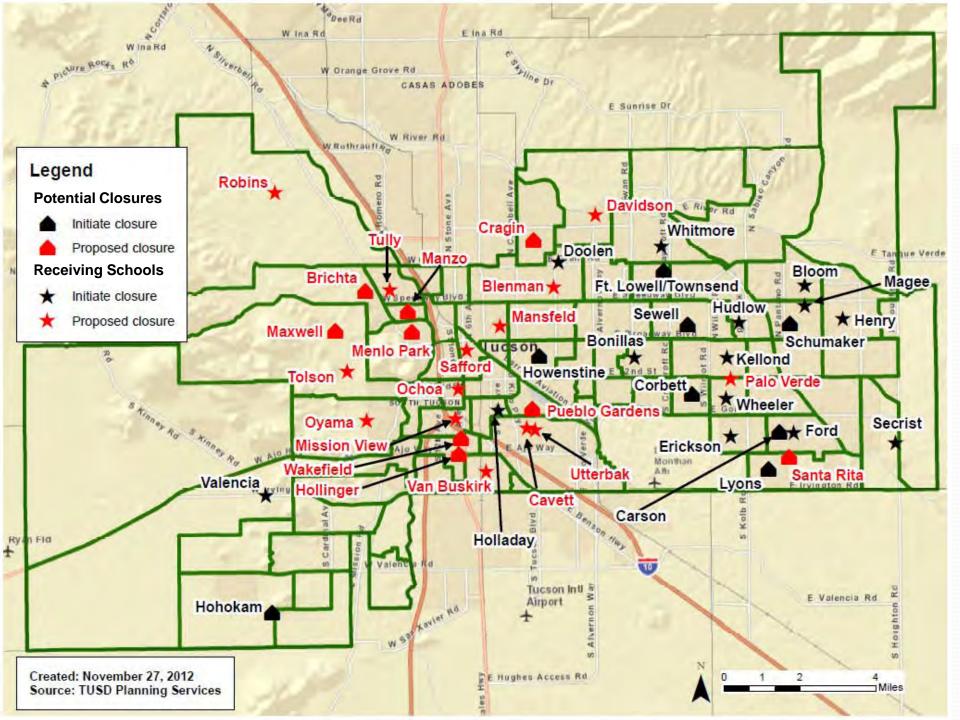
SOUTH WEST	SOUTH CENTRAL	SOUTH EAST	
WARREN OHNSON (LAWRENCE &		LYONS → ERICKSON & FORD	
MALDONADO			

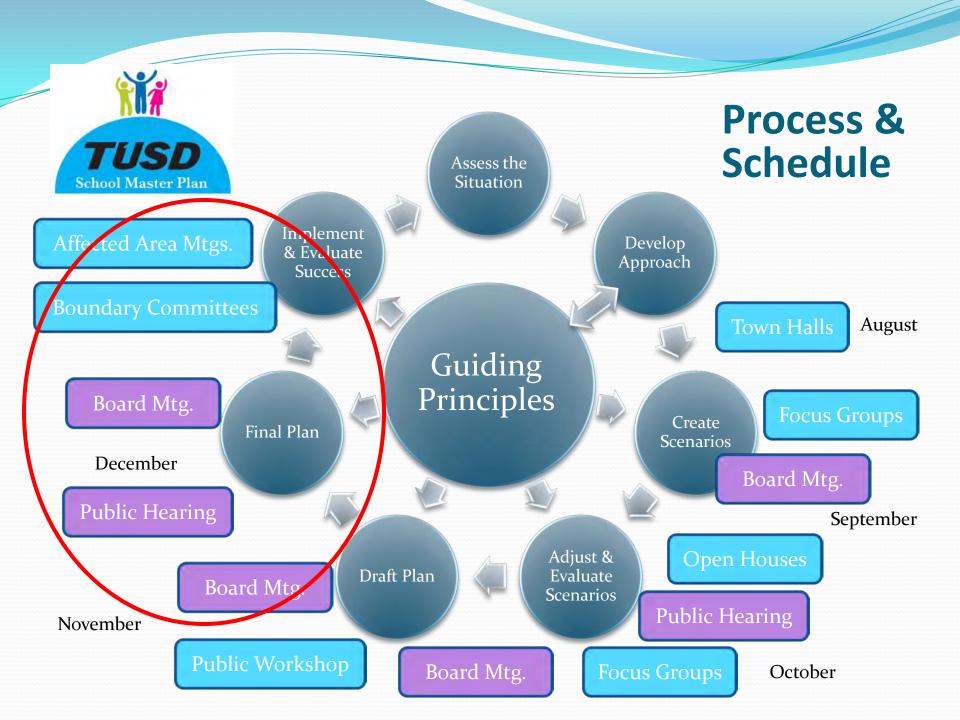
## **Options**

#### **CONSOLIDATION OPTIONS 3A-3H**

NORTH WEST	NORTH CENTRAL	NORTH EAST
MAXWELL 6-8 → VALENCIA 6-8,	CRAGIN → BLENMAN & DAVIDSON	
MANSFELD 6-8, SAFFORD 6-8 & ROBINS K-8,	(DODGE TO CRAGIN CAMPUS)	
BRICHTA & MENLO PARK → K-6 AT		
MAXWELL TO BECOME K-8 & TOLSON		
MANZO> TULLY		
WANZO		

SOUTH WEST	SOUTH CENTRAL	SOUTH EAST
	PUEBLO GARDENS → CAVETT, UTTERBACK	SANTA RITA → PALO VERDE
	HOLLINGER → MISSION VIEW, OCHOA, VAN BUSKIRK & OYAMA (DUAL LANGUAGE GATE) OR WAKEFIELD → HOLLINGER K-8 & VAN BUSKIRK	





## Implementation Schedules

11/20 Initiation of Closures

10 days notice

12/6-8 Board Public Hearing on Closures

10 days notice

12/18 Board Decision on Closures

Jan Meetings with Affected Communities (boundaries and transition plans)

Feb 13 Approve Boundary Changes

Approve Bond Projects (improvements at receiving schools)

Late Feb Court Decision on Closures

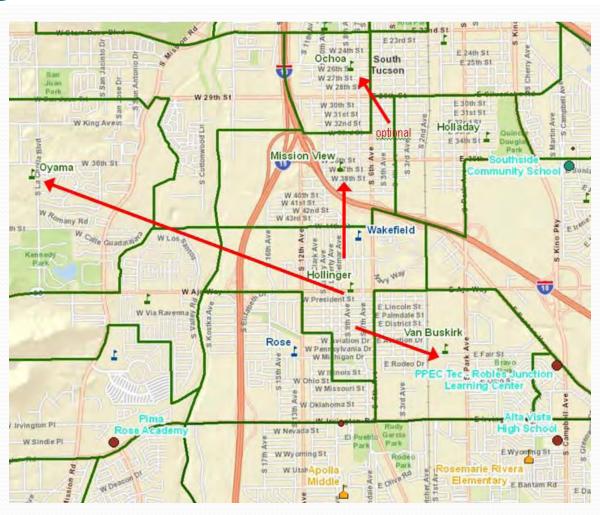
**Budget and Teacher Allocations** 

Apr Court Decision on Boundary Changes and Bond Projects

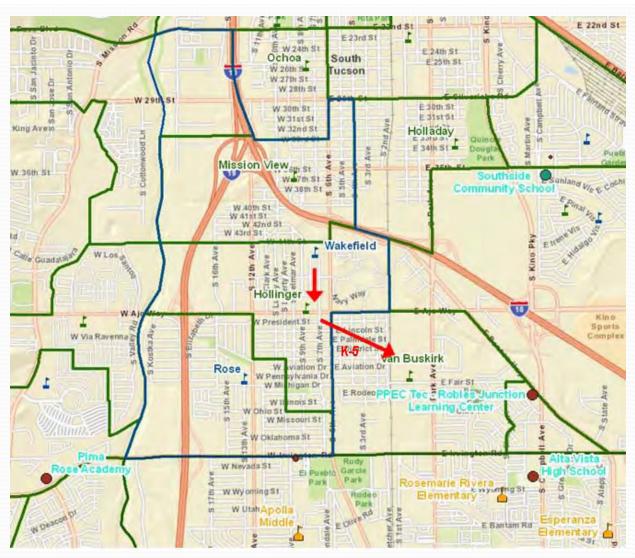
#### Pueblo Gardens to Cavett and Utterback



#### Hollinger to Mission View, Ochoa, Van Buskirk



#### Wakefield to Hollinger (K-8); Van Buskirk (K-5)





# Cragin to Blenman and Davidson



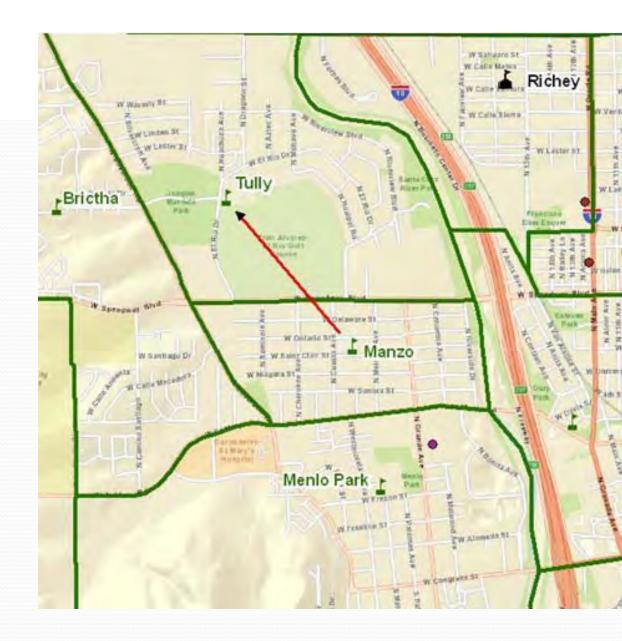
# Close Maxwell to Mansfeld and Safford

optionally some to Robins and Valencia

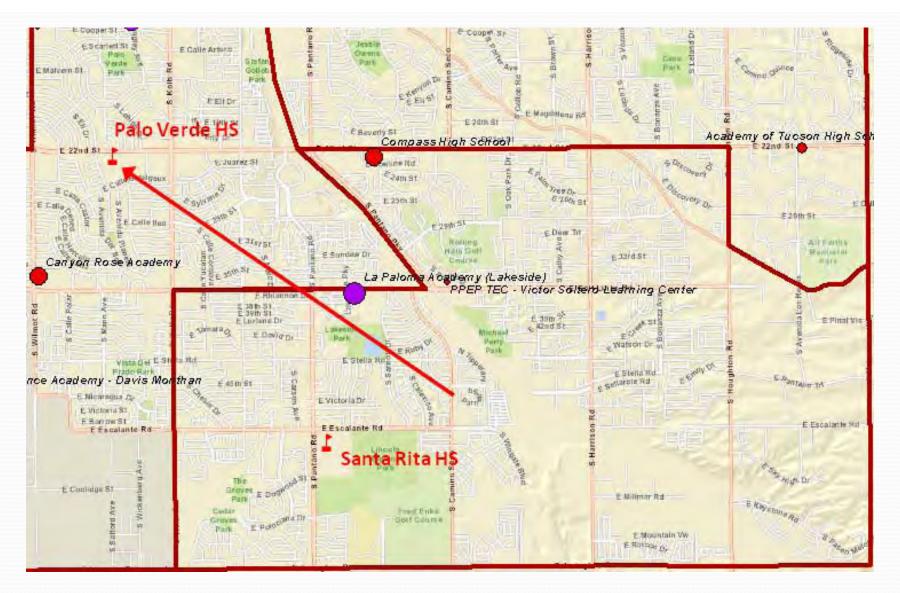
## Brichta and Menlo Park to Maxwell as K-8 Tolson as K-5 option



## Close Manzo to Tully



#### Close Santa Rita to Palo Verde



## Comments/Questions